

Please be informed that the data shown in this PDF Document is generated from our Online Catalog. Please find the complete data in the user's documentation. Our General Terms of Use for Downloads are valid (http://download.phoenixcontact.com)



HEAVYCON terminal adapter female insert, B16 series, 16-pos., protective conductor connection on the left for the right side of the control cabinet, QUICKON connection; contact inserts with screw, crimp, Push-in and QUICKON connection can be used as mating connectors.

The illustration shows version HC-QA-B 10-BU/PER



#### Key commercial data

Packing unit	1 PCE
Weight per Piece (excluding packing)	205.8 GRM
Custom tariff number	85369010
Country of origin	Germany

#### Technical data

#### **Dimensions**

Terminal adapter width	59.3 mm
Height	34 mm

#### Ambient conditions

	<u>.                                      </u>
Ambient temperature (operation)	-40 °C 125 °C

#### Electrical characteristics

Note	For HEAVYCON ADVANCE panel mounting flange and HEAVYCON panel mounting base of type B16. Contact inserts with screw, crimp, and QUICKON connections can be used as mating connectors.  Connectors may be operated only when there is no load/voltage.
Number of positions	16
Connection in acc. with standard	IEC / EN
Rated surge voltage	4 kV
Rated current	16 A

Mechanical characteristics



### Technical data

#### Mechanical characteristics

Design	B16
Connection method	QUICKON connection
Conductor cross section	0.5 mm² 1.5 mm²
Connection cross section AWG	20 16

#### General

Contact material	Copper alloy
Contact surface material	Ag
Contact carrier material	PA / PC
Pollution degree	3
Surge voltage category	III
Inflammability class according to UL 94	V0
Connection in acc. with standard	IEC / EN
Assembly instructions	Cannot be used for mating connectors with spring-cage and Push-in connections. If the conductor contacts again, it must be cut off above the last contact point.

### Classifications

### eCl@ss

eCl@ss 4.0	27140816
eCl@ss 4.1	27140816
eCl@ss 5.0	27143424
eCl@ss 5.1	27143424
eCl@ss 6.0	27143424
eCl@ss 7.0	27440209

#### **ETIM**

ETIM 2.0	EC000438
ETIM 3.0	EC000438
ETIM 4.0	EC000438
ETIM 5.0	EC000438

#### UNSPSC

UNSPSC 6.01	30211923
UNSPSC 7.0901	39121522
UNSPSC 11	39121522
UNSPSC 12.01	39121522
UNSPSC 13.2	39121522



Approvals	
Approvals	
Approvals	
UL Recognized / cUL Recognized / GOST / cULus Recognized	
Ex Approvals	
Approvals submitted	
Approval details	
UL Recognized <b>SU</b>	
mm²/AWG/kcmil	18-14
Nominal current IN	10-14 10 A
Nominal voltage UN	600 V
Noninal Voltage ON	000 0
cUL Recognized ••••	
mm²/AWG/kcmil	18-14
Nominal current IN	9 A
Nominal voltage UN	600 V
1000 V	
GOST PG	
cULus Recognized c S us	



#### Accessories

Accessories

Assembly tool

Levering tool - Q-LEVER - 1679728



QUICKON lever tool, with angled head for confined spaces

#### End block

End clamp - CLIPFIX 35 - 3022218



Quick mounting end clamp for NS 35/7,5 DIN rail or NS 35/15 DIN rail, with marking option, width: 9.5 mm, color: gray

#### Mounting material

Foot element - HC-KA-FE - 1775240



Foot element, for mounting on DIN rail NS 32, DIN rail NS 35/7.5 or DIN rail NS 35/15, can be inserted between basic and side element

Locking screw barrel - HC-VSH - 1660083



Locking screw barrel, for a firm connection of contact inserts and DIN-rail mountable terminal adapters

#### Screwdriver tools



#### Accessories

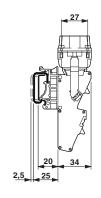
Screwdriver - SZF 1-0,6X3,5 - 1204517

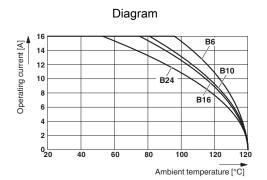


Actuation tool, for ST terminal blocks, also suitable for use as a bladed screwdriver, size:  $0.6 \times 3.5 \times 100$  mm, 2-component grip, with non-slip grip

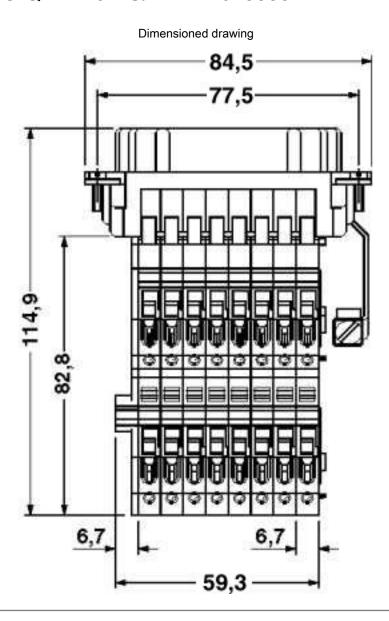
## **Drawings**

#### Dimensioned drawing









© Phoenix Contact 2013 - all rights reserved http://www.phoenixcontact.com